



FUND FACTSHEET AS AT 30 NOVEMBER 2024

MIDF SMALL CAP FUND (FORMERLY KNOWN AS MIDF AMANAH STRATEGIC FUND)

DECEMBER 2024

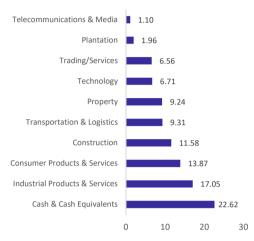
FUND OVERVIEW

The objective of the fund is to achieve long term capital growth through investments in smaller, high growth companies.

The fund is suitable for investors who:

 are seeking long term capital growth and are prepared to take on a higher level of risk associated with investment in small capitalised stocks.

SECTOR ALLOCATION (as at 30 November 2024)



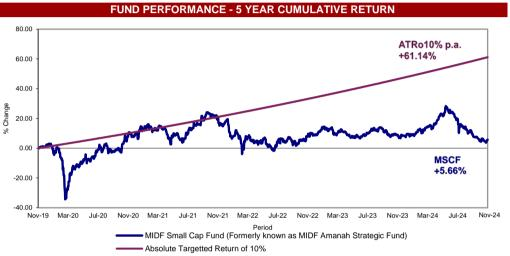
Source: MIDF Amanah Asset Management Bhd

TOP 5 HOLDINGS (as at 30 November 2024)									
COMPANY	%								
SOUTHERN SCORE BUILDERS	9.97%								
BINTULU PORT HOLDINGS BHD	9.31%								
APM AUTOMOTIVE HOLDINGS BERHAD	8.39%								
AEON COMPANY (MALAYSIA) BERHAD	6.56%								
CCK CONSOLIDATED HOLDINGS BHD	6.12%								

Source: MIDF Amanah Asset Management Bhd

FUND INFORMATION										
Fund Size RM 12.568 million	Fund Category/Type Equity / Smallcap	Management Fee 1.5% p.a. of NAV	Financial Year End 15th day of January							
Unit NAV	Launch Date	Trustee Fee	Redemption Payment Period							
RM1.0249	1 Jun 1970	0.08% p.a. of NAV	Within 10 calendar days							
Benchmark Absolute Targetted Return of 10%	Base Currency RM	Initial Service Charge Up to 5.00% of NAV	Bloomberg Ticker ASMAPRI:MK							

Source: MIDF Amanah Asset Management Bhd



The value of units may go down as well as up. Past performance is not indicative of future performance.

*Note: Upon conversion to Shariah fund, benchmark has been changed to FBMSCSM from June 01, 2018 onwards.
Source: Novagni Analytics and Advisory Sdn. Bhd.

Annualised Performance in Base Currency (%)

	1 YR	2 YRS	3 YRS	5 YRS	10 YRS
FUND	-3.05	-1.24	-4.19	1.11	0.31
ATRo10% p.a.	10.00	10.00	10.00	10.00	10.00

The value of units may go down as well as up. Past performance is not indicative of future performance. Source: Novagni Analytics and Advisory Sdn. Bhd.

Cumulative Performance in Base Currency (%)

	1M	3M	6M	1YR	YTD	2YRS	3YRS	5YRS	10YRS
FUND	0.59	-7.67	-13.08	-3.06	-2.22	-2.47	-12.05	5.66	3.17
ATRo10% p.a.	0.79	2.40	4.89	10.03	9.14	21.03	33.13	61.14	159.58

The value of units may go down as well as up. Past performance is not indicative of future performance. Source: Novagni Analytics and Advisory Sdn. Bhd.

Calendar Year Performance in Base Currency (%)

	2019	2020	2021	2022	2023
FUND	6.69	9.12	7.02	-7.48	-1.09
ATRo10% p.a.	26.88	15.35	0.52	-7.21	11.00

The value of units may go down as well as up. Past performance is not indicative of future performance

*Note: Upon conversion to Shariah fund, benchmark has been changed to FBMSCSM from June 01, 2018 onwards.

Source: Novagni Analytics and Advisory Sdn. Bhd.

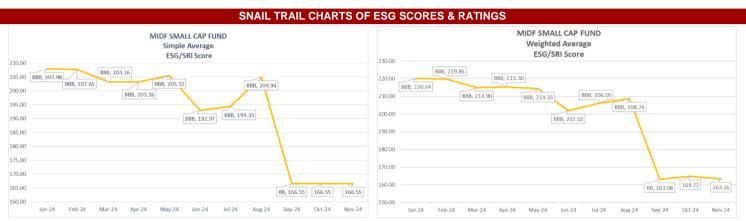
- (1) Based on the fund's portfolio returns as at 10 November 2024, the Volatility Factor (VF) for this fund is 10.55 and is classified as "Moderate" (Source: Lipper).
- (2) Volatility Factor (VF) is subjected to monthly changes and Volatility Class (VC) will be revised every six months.
- (3) The portfolio composition may change overtime, therefore there is no guarantee that the VF and VC to remain constant.

Investors are advised to read and understand the prospectus before investing. Among others, investors should consider the fees and charges. The price units and distributions payable, if any, may go down as well as up. Past performance of the fund should not be taken as indicative of its future performance. Investment in the fund is subjected to market risk, securities specific risk, liquidity risk, reclassification of Shariah status risk, Shariah-compliant equity risk, regulatory risk and Shariah-compliant equity related securities risk. A copy of our Replacement Master Prospectus ("RMP") dated 31 May 2023, First Supplementary Master Prospectus ("FSMP") dated 15 February 2024 and Second Supplementary Master Prospectus ("2SMP") dated 4 October 2024 have been registered with the Securities Commission who takes no responsibility of its contents. The prospectus and application form can be obtain at our office and at Prospectus | MIDF Berhad and Forms | MIDF Berhad. The RMP, FSMP and 2SMP can also be viewed at https://www.midf.com.my/prospectus. Units will only be issued upon receipt of an application form referred to in and accompanying the prospectus.

FUND PERFORMANCE - MONTHLY RETURNS (2012 ONWARDS)

Monthly Returns	Jan	Feb	Mar	Apr	May	Jun	Jul	Aug	Sep	Oct	Nov	Dec	YTD	Benchmark (YTD)
2024	1.29%	3.33%	1.27%	1.74%	4.32%	3.38%	-5.05%	-4.09%	-4.94%	-3.45%	0.59%	-	-	-
2023	3.76%	-0.65%	-1.97%	0.66%	-2.86%	-1.24%	3.35%	1.70%	0.92%	-4.52%	0.93%	-0.85%	-1.09%	10.00%
2022	-8.37%	-1.64%	1.16%	-2.80%	1.17%	-4.01%	2.63%	-0.04%	-2.13%	3.51%	2.57%	0.85%	-7.48%	10.00%
2021	1.35%	1.90%	-1.80%	0.65%	-4.23%	-2.13%	4.26%	4.69%	4.04%	2.53%	-2.27%	-1.70%	7.02%	10.00%
2020	-4.71%	-2.49%	-20.63%	18.27%	3.82%	-0.45%	8.56%	2.81%	-4.04%	-0.31%	11.78%	1.42%	9.12%	10.03%
2019	3.39%	4.10%	-1.22%	0.92%	-5.80%	1.95%	1.21%	-3.07%	1.55%	3.18%	-0.40%	1.12%	6.69%	10.00%
2018	-3.17%	-3.29%	-10.80%	-2.53%	-4.15%	3.05%	6.85%	2.20%	2.76%	-8.87%	-3.80%	-5.52%	-25.25%	10.00%
2017	5.74%	0.29%	7.87%	3.15%	0.79%	3.34%	-0.23%	-1.47%	2.07%	3.11%	-5.17%	0.75%	21.47%	10.00%
2016	-3.57%	-0.52%	0.22%	-4.94%	-0.84%	0.24%	2.35%	-0.53%	0.37%	1.25%	-4.29%	-0.37%	-10.40%	10.03%
2015	9.40%	5.91%	0.46%	5.99%	-3.24%	-0.73%	-0.33%	-13.29%	5.25%	11.89%	-0.16%	2.90%	23.90%	10.00%
2014	2.85%	1.51%	4.80%	2.58%	-1.36%	4.82%	6.35%	-5.24%	0.86%	-7.47%	-2.62%	-8.18%	-2.41%	10.00%
2013	-1.76%	-0.70%	2.75%	-2.36%	16.24%	-2.55%	4.94%	-7.51%	3.39%	7.23%	-0.28%	3.19%	22.76%	10.00%
2012	6.71%	3.22%	-1.97%	-3.30%	-5.78%	1.03%	-0.17%	-4.53%	-4.50%	-0.57%	-3.97%	-2.00%	-15.34%	10.03%

Source: Novagni Analytics and Advisory Sdn. Bhd.



ESG scores and ratings are based on Ideal Ratings methodology Source: MIDF Amanah Asset Management Bhd

- (1) Based on the fund's portfolio returns as at 10 November 2024, the Volatility Factor (VF) for this fund is 10.55 and is classified as "Moderate" (Source: Lipper).
- (2) Volatility Factor (VF) is subjected to monthly changes and Volatility Class (VC) will be revised every six months.
- (3) The portfolio composition may change overtime, therefore there is no guarantee that the VF and VC to remain constant.

Investors are advised to read and understand the prospectus before investing. Among others, investors should consider the fees and charges. The price units and distributions payable, if any, may go down as well as up. Past performance of the fund should not be taken as indicative of its future performance. Investment in the fund is subjected to market risk, securities specific risk, liquidity risk, reclassification of Shariah status risk, Shariah-compliant equity risk, regulatory risk and Shariah-compliant equity related securities risk. A copy of our Replacement Master Prospectus ("RMP") dated 31 May 2023, First Supplementary Master Prospectus ("FSMP") dated 15 February 2024 and Second Supplementary Master Prospectus ("2SMP") dated 4 October 2024 have been registered with the Securities Commission who takes no responsibility of its contents. The prospectus and application form can be obtain at our office and at Prospectus | MIDF Berhad and Forms | MIDF Berhad . The RMP, FSMP and 2SMP can also be viewed at https://www.midf.com.my/prospectus. Units will only be issued upon receipt of an application form referred to in and accompanying the prospectus.